Section: ___

Physics 202

EXAM 2

Print your name and section <u>clearly</u> on all <u>five</u> pages. (If you do not know your section number, write your TA's name.) Show all work in the space immediately below each problem. **Your final answer must be placed in the box provided**. Problems will be graded on reasoning and intermediate steps as well as on the final answer. Be sure to include units wherever necessary, and the direction of vectors. **Each problem is worth 25 points**. In doing the problems, try to be neat. Check your answers to see that they have the correct dimensions (units) and are the right order of magnitudes. You are allowed one 5" x 8" note card and no other references. The exam lasts exactly one hour.

(Do not write below)

SCORE:

Problem	1:	

- Problem 3: _____
- Problem 4: _____

TOTAL: _____

Possibly useful information:

 $\epsilon_0 = 8.85 \times 10^{-12} \text{ C}^2 \text{N}^{-1} \text{m}^{-2}$ $k = 8.99 \times 10^9 \text{ Nm}^2 \text{C}^{-2}$ $\mu_0 = 4\pi \times 10^{-7} \text{ WbA}^{-1} \text{m}^{-1}$ electron mass $m_e = 9.109 \times 10^{-31} \text{ kg}$ elementary charge $e = 1.602 \times 10^{-19} \text{ C}$ acceleration due to earth's gravity g=9.80 ms⁻²

PROBLEM 1

In the circuit shown $\boldsymbol{\mathcal{E}} = 12.0 \text{ V}$, $C = 6.0 \mu\text{F}$, $R1 = 4.0 \Omega$ and $R2 = 6.0 \Omega$. At t = 0, capacitor C is uncharged and the switch, S, which had been open, is suddenly closed.

a. What is the time constant τ for charging the capacitor? (5 pts.)

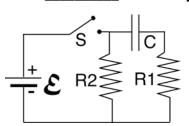
b. At $t = 2.0\tau$, what is the voltage across the capacitor? (5 pts.)

c. At $t = 2.0\tau$, what is the voltage across resistor R1? (5 pts.)


d. At $t = 2.0\tau$, what is the voltage across resistor R2? (5 pts.)

e. At $t = \infty$, what are the voltages across resistors R1 and R2? (5 pts.)

R1:	R2:







First	Name:
FIISU	iname.

PROBLEM 2

A straight horizontal conducting wire of mass per length 46.6 g/m carries a current $\mathbf{i} = 28.0$ A out of the page as shown. There is a uniform magnetic field, **B**, just barely sufficient to suspend it.

- a. Show the direction of **B** on the figure. (5 pts.)
- b. What is the magnitude of **B**? (5 pts.)

c. The wire is removed and a 250 turn circular coil of radius 4.50 cm carrying a current of 13.0 A is placed so that the plane of the coil is parallel to **B**. What is the magnitude of the torque acting on the coil? (5 pts.)


d. The coil is removed and a proton ($m_p = 1.67 \times 10^{-27}$ kg, $q_p = 1.60 \times 10^{-19}$ C) enters with a velocity 4.70×10^6 m/s perpendicular to **B**. What is the radius of its path? (5 pts.)

e. What is the period of the proton's circular motion? (5 pts.)











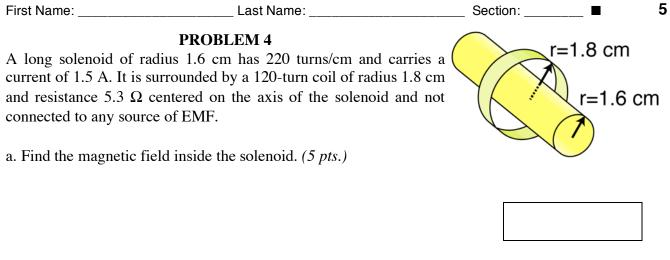
First Name:	Last Name:	Section:	4
mm with current per x-l	PROBLEM 3 stivity 1.70 x 10 ⁻⁷ Ωm) sheet of thickness 1.27 ength $\lambda = 26.0$ A/m emerging perpendicularly	•	
out of the page is sho produced in the air arour	wn in cross section. A magnetic field \mathbf{B} is not the sheet.	s λ	x→
a. Show the direction of	B at points P and P' on the figure. (5 pts.)	• P'	
b. What is the magnitude	e of B at P and P' ? (5 pts.)		

c. What is the voltage change per meter in the direction of the current? (5 pts.)

d. What is the power dissipated per square meter of the copper sheet? (5 pts.)

e. The current sheet is now placed in solid iron with magnetic permeability of $5,000\mu_0$. What is the magnitude of the magnetic field **B** in the iron at **P** and **P'**? (5 pts.)





b. Find the magnetic flux inside the coil. (5 pts.)

c. The current in the solenoid is reduced to 0 at a steady rate over 25 ms. Find the induced EMF in the coil during this time. (5 pts.)

d. Compute the current induced in the coil during the 25 ms. (5 pts.)

e. Compute the energy dissipated in the coil during the 25 ms. (5 pts.)

